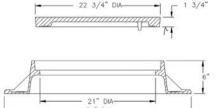
1020 FRAME & COVER

Heavy duty Machined bearing surfaces

Options
Solid, vented or custom logo covers
Special lettered covers
Watertite assembly
Adjusting risers
Gasket seal covers
Stackable frames



Type A solid cover illustrated





Type N Oval GrateApprox. 135 sq. in.
open area
2 1/2" height above frame



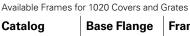
Type M1 Radial Flat Grate Approx. 120 sq. in. open area "DUMP NO WASTE!" lettering and trout image

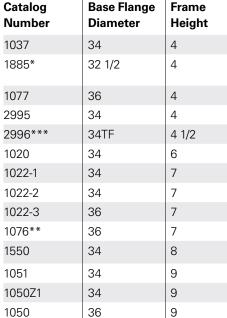


Type P Concave Grate Approx. 150 sq. in. open area 5/8" depth of concave



Type M2 Flat Bar Grate Approx. 150 sq. in. open area







Type M3 ADA Grate Approx. 120 sq. in. open area "DUMP NO WASTE!" lettering



Type O1 Beehive Grate
Approx. 115 sq. in.
open area
Height above frame 4"



Type O2 Beehive Grate 7" height above frame

Note: All dimensions are in inches.

- *Special lock bar and mud ring (security)
- **Special non-rocking feature
- ***Frame is reversible, can be installed as top flange

Supplied By:



877-903-7246

www.trenchdrainsupply.com

